

Fiscal year ending December 2014 Nine months (January – September) Business Results

October 30, 2014

OTSUKA CORPORATION

Copyright©2014 OTSUKA CORPORATION All Rights Reserved.

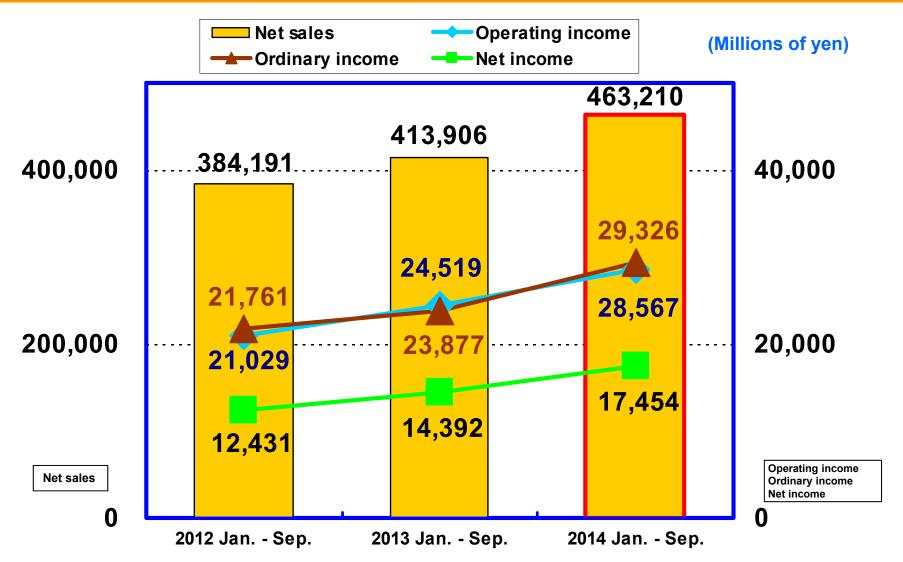
Summary of Business Results, January – September, 2014

(Millions of yen)

	Conso	lidated	Non-Consolidated		
	Amount	Change to Last year Amount		Change to Last year	
Net sales	463,210	+11.9%	427,952	+11.8%	
Operating income	28,567	+16.5%	25,534	+15.5%	
Ordinary income	29,326	+22.8%	26,409	+15.8%	
Net income	17,454	+21.3%	15,912	+11.4%	



Net sales and Profits

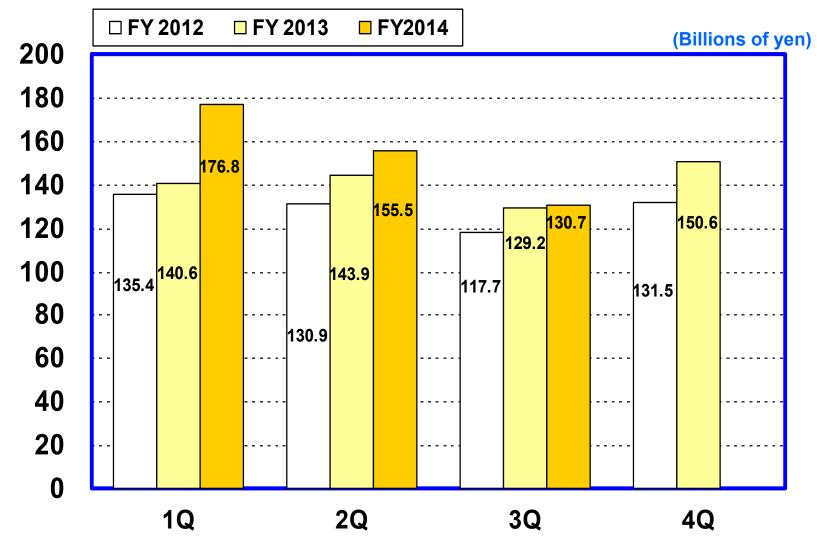


Summary of Business Results, July – September, 2014

(Millions of yen)

	Conso	lidated	Non-Consolidated		
	Amount	Change to Last year	Amount	Change to Last year	
Net sales	130,799	+1.2%	119,112	+0.3%	
Operating income	4,280	-15.0%	3,522	-18.4%	
Ordinary income	4,529	-13.3%	3,776	-16.7%	
Net income	2,437	-23.9%	2,062	-26.9%	

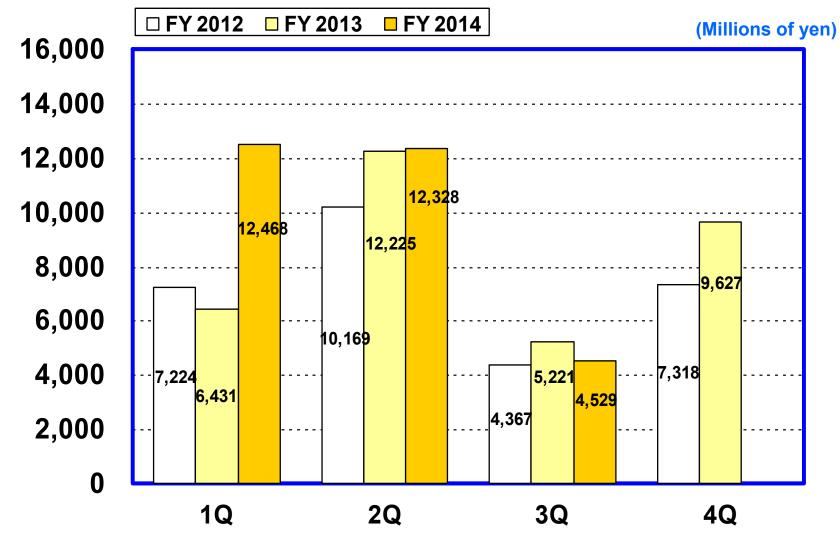
Quarterly change of Net sales



Consolidated

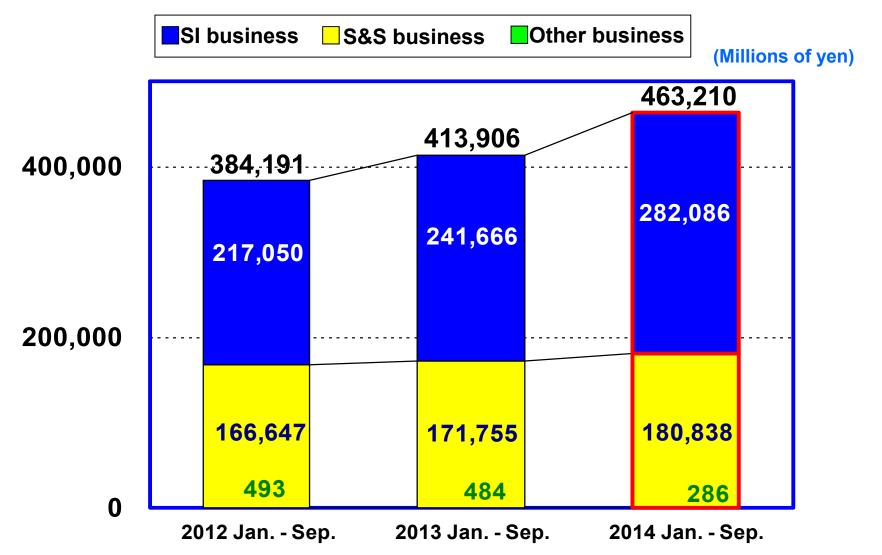


Quarterly change of Ordinary income



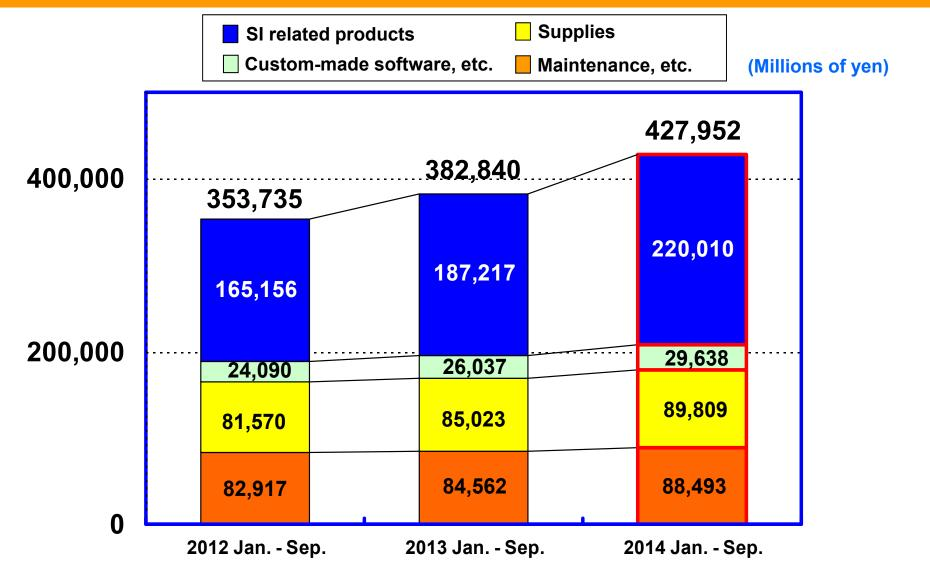


Net sales by segments





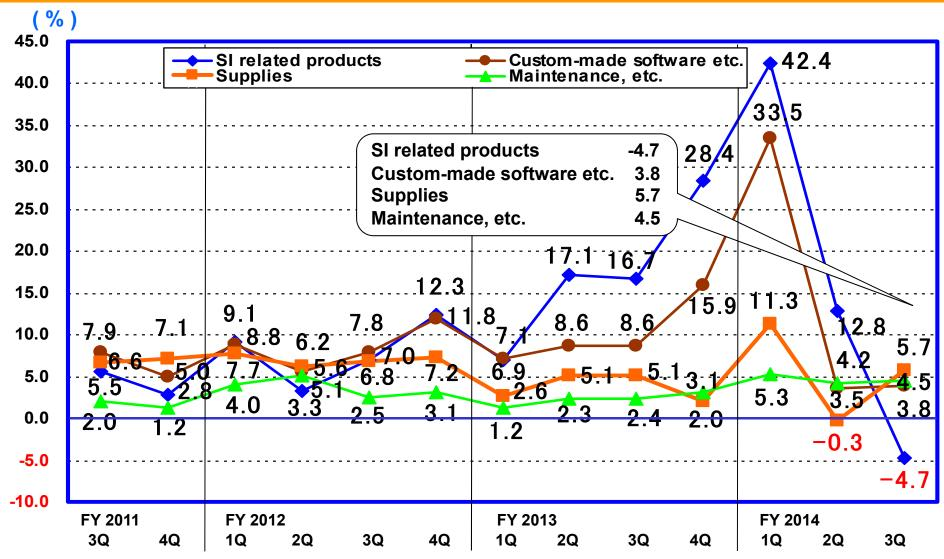
Net sales by 4 segments





Quarterly Net Sales by 4 segments

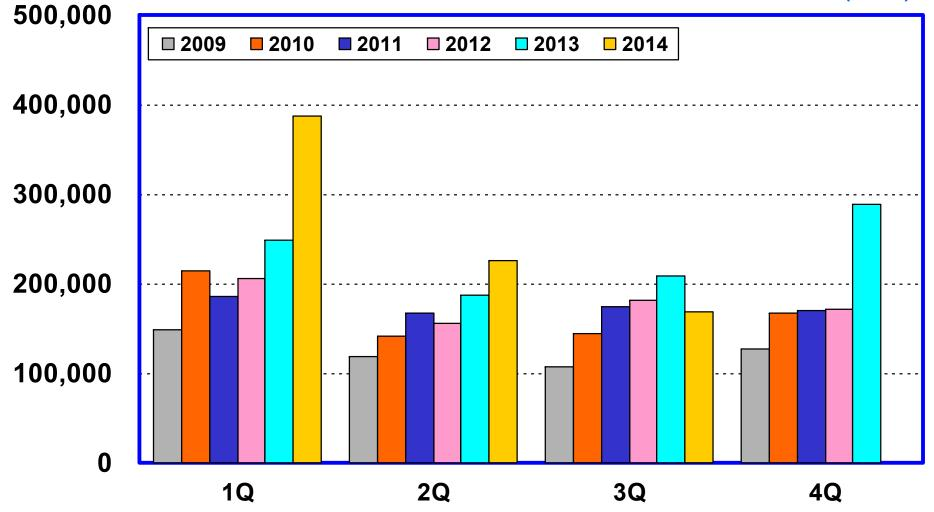
(% change year-on-year)



Copyright©2014 OTSUKA CORPORATION All Rights Reserved.

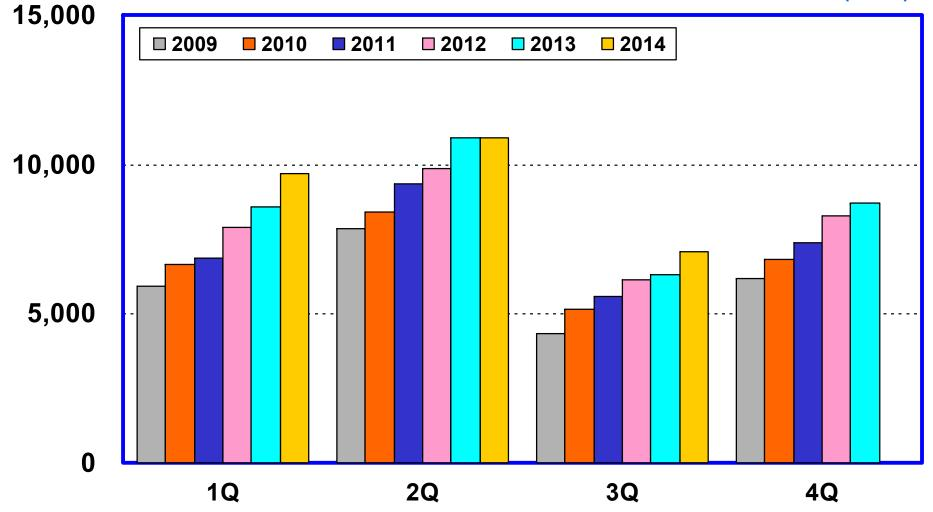
Quarterly Number of PCs Sold

(Units)



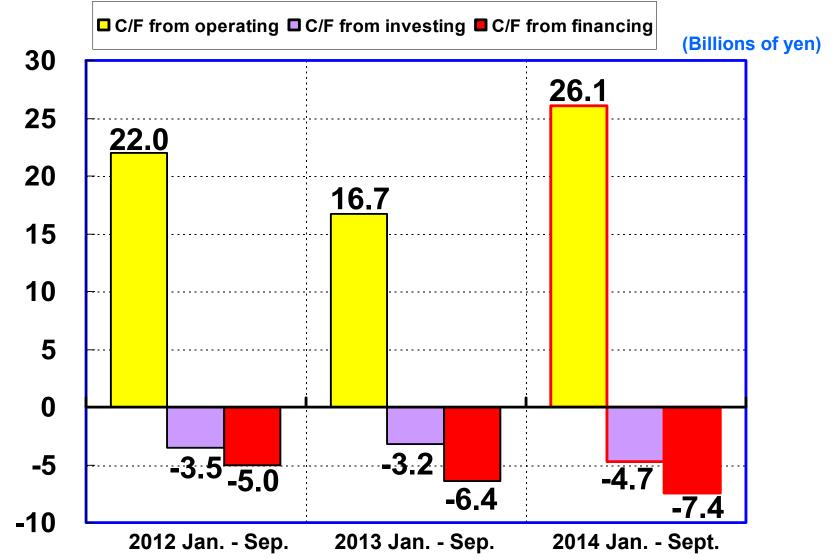
Quarterly Number of Copiers Sold

(Units)



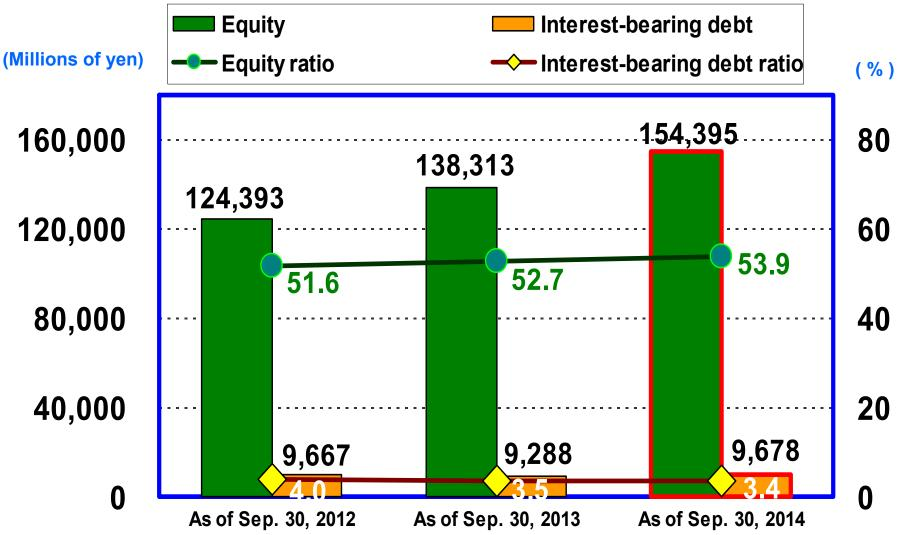


Cash flows

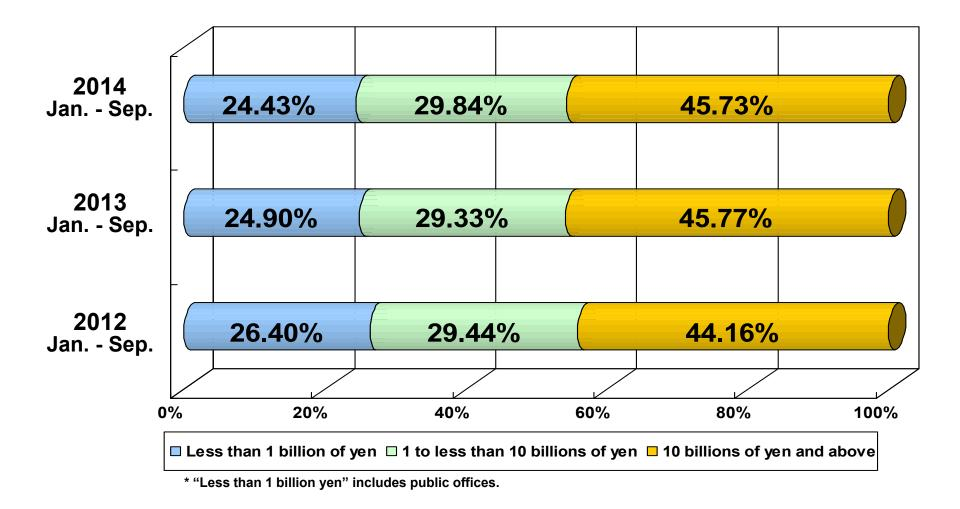




Equity and Interest-bearing debt

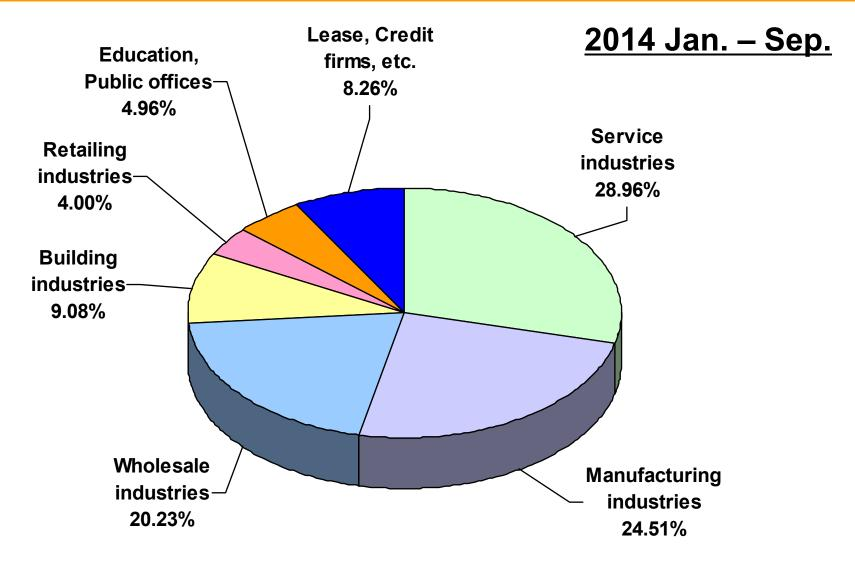


Net sales structure on customers' total annual business scale



Non-Consolidated

Sales breakdown by customers' type of industry





Key strategic business

<amount of="" sales=""> (Millions of yen)</amount>						
	2012 Jan Sep.	2013 Jan Sep.		2014 Jan Sep.		
	Amount	Amount	Change to Last year	Amount	Difference to Last year	Change to Last year
"tanomail"	85,752	89,731	+4.6%	95,110	+5,378	+6.0%
SMILE	6,542	7,973	+21.9%	8,739	+766	+9.6%
ODS21	31,246	32,441	+3.8%	33,101	+659	+2.0%
OSM	36,357 M: Otsuka Security Manac	37,202	+2.3%	38,735	+1,533	+4.1%

(ODS: Otsuka Document Solutions OSM: Otsuka Security Management)

<As reference: Number of Sales>

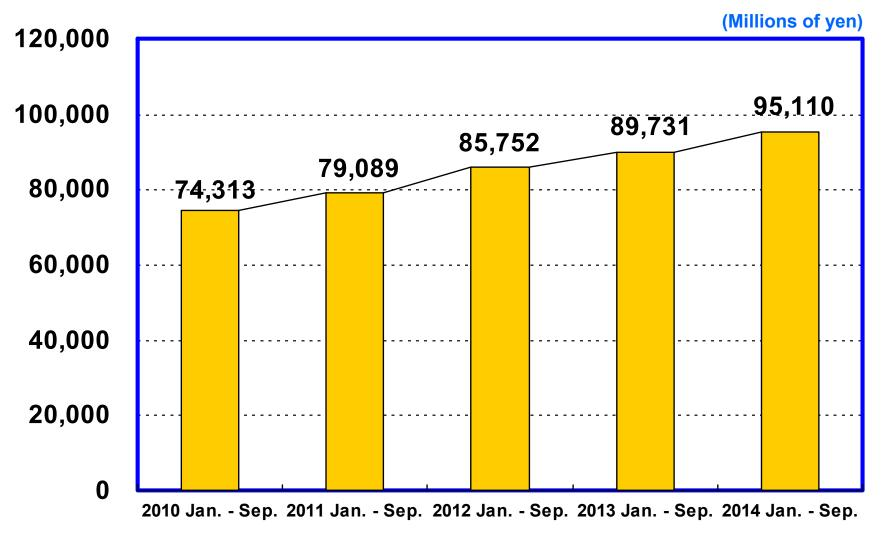
(Units)

						· · · · · ·
Copier	23,845	25,723	+7.9%	27,639	+1,916	+7.4%
(of which Color copier)	20,056	22,579	+12.6%	24,830	+2,251	+10.0%
Server	28,305	27,804	-1.8%	29,929	+2,125	+7.6%
PC	542,772	643,903	+18.6%	781,725	+137,822	+21.4%

Copyright©2014 OTSUKA CORPORATION All Rights Reserved.



"tanomail" Sales



"tanomail" Catalogue Vol. 32



"tanomail" Vol. 32 (Autumn-Winter Issue)

- Quickly delivers essential items for office
- Continues to offer free shipping for purchases of more than 300 yen
- Discounts for more than 1,500 items

Contributes to office cost reductions

"Care tanomail" Catalogue Vol. 12



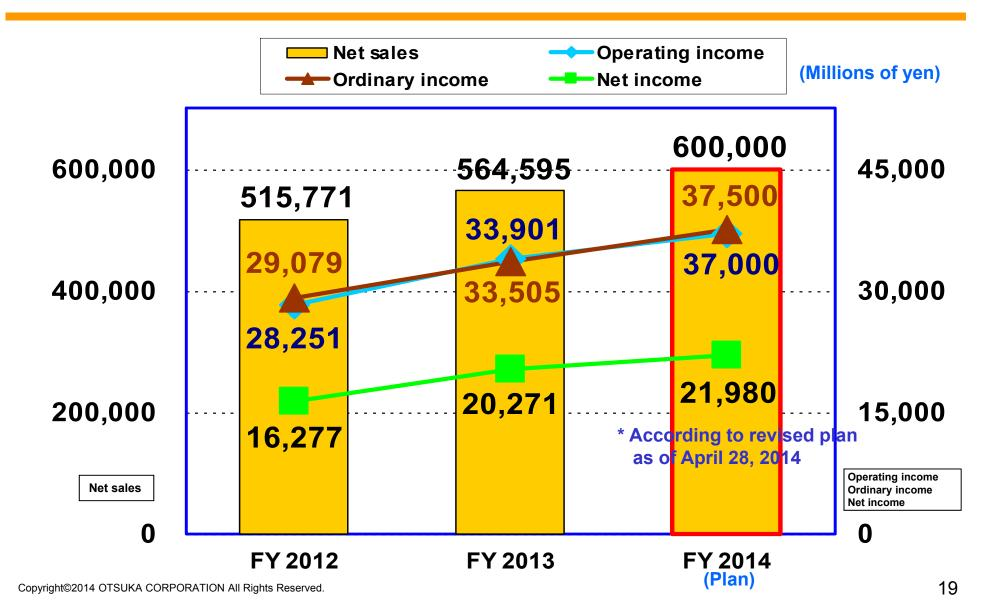
"Care tanomail" Vol. 12

- Items for nursing care
- Organized for easy reading
- Listing more than 7,100 items
- Discounts for more than
 280 items

Supports all persons engaged in nursing care



Plans of Net sales and profit





Cautionary statement

- This material is intended to provide information about the business performance of the 3rd quarter of fiscal year 2014 and strategy of the OTSUKA CORPORATION and Group companies. It is not intended and should not be construed as an inducement to purchase or sell stocks of OTSUKA CORPORATION.
- 2. Forward-looking statements in this material with respect to OTSUKA CORPORATION's strategies, plans, beliefs, and other statements related to future trends and performance are not historical facts, and as such involve risks and uncertainties. Such statements are not guarantees of future performance. Actual results may differ considerably from projections due to unpredictable changes to the economic situation, and a number of factors. Key factors that could affect actual results are general economic conditions, social trends, change of relative competitiveness in demand action for products and services provided by OTSUKA CORPORATION. Key factors that may affect business performance are not limited to these items described here.
- 3. Statements in this document are based on the current beliefs, estimates and expectations of management. OTSUKA CORPORATION undertakes no obligation to update any forward-looking statements.
- 4. OTSUKA CORPORATION shall in no event be liable for any damages arising out of the use or interpretation of this material.